





FUJIFILM Business Innovation Asia Pacific Pte. Ltd.

# **New Times, New Apeos**

The new "Apeos" offers advanced features with high security level and easy operability to help business diversify with times. "Apeos" devices are able to connect smoothly with a variety of solutions and services to realise an all new agile remote workstyle of working anytime, anywhere.



# Catering to your everyday business needs

# Speedily usable & wide variety of supporting papers

#### High-speed printing of 53 ppm<sup>\*1</sup> monochrome

- FCOT: Prints out in about 6.0 seconds on B/W.
- Useful for administrative / counter services when high-volume printing is performed
- Fast Boot Mode prepares the operation panel in 7 seconds<sup>\*2</sup>
- The control panel becomes operatable from Low Power Mode in approximately 1 second<sup>\*3</sup>
- \*1: For Apeos 5330. 48 ppm for Apeos 4830. For A4/B5 size paper. Speed may drop due to image quality adjustment.
- \*2: Depending on the status of the main unit and configuration of options, it may not operate or take more than 7 seconds.
- \*3: Please specify the time to Sleep Mode longer than the time to Low Power Mode.

#### Trays/feeders holding a maximum of 2,350 sheets\*

- Despite being compact size, the Apeos 5330 series comes standard with trays that can hold as many as 700 sheets\* (Bypass Tray and Standard Tray can hold 150 sheets\* and 550 sheets\* respectively).
- Up to three optional 550-Sheet Feeders can be installed to have one Bypass Tray and four trays in total.
- \* For 80 gsm paper.





\* Optional

# Printing envelopes, thick paper and long paper with a smooth surface

- Automatic adjustment of pressure to print envelopes.
- A smooth paper feed path so that thick paper can run stably
- Supports long paper up to 215.9 x 520 mm\*
- \* Long papers are fed from Bypass Tray.

#### Directly printing from or scanning to USB flash drive\*

• It is possible to print documents stored on a USB flash drive or save scanned data to the USB flash drive without using a computer.

\* Optional



#### Efficiently combining A4 and A3 devices

The Apeos 5330 multifunction device series have the same UI and features as A3 devices. This leads to the optimum use of both A3 and A4 devices in one office and makes it easier to build the environment for Server-less On-Demand Print, minimising the trouble that comes with device management.



## Strengthening the integration of the headquarters and branch stores

It is possible to automate a series of jobs to scan and send documents to the headquarters by registering settings so that you can send documents with one touch of an icon. This enables you to send reports easily even if you don't have a computer at hand.

### Quick scanning of high-volume originals

#### Single-pass colour duplex scanning of 105 ppm<sup>\*1</sup>.

- Equipped with Duplex Automatic Document Feeder (DADF)
- You can scan both sides of the original at once. Since the original is not inverted, it protects the original document
- You can load originals up to 100 sheets<sup>\*</sup>
- \*1: For Apeos 5330. 96 ppm for Apeos 4830. When the DADF is used. (1 pass, 2 sided scanning. Our Standard Paper (A4), 200 dpi, to Folder.) Scanning speed varies by the document.
- \*2: For Apeos 5330. 50 sheets for Apeos 4830.

### User-friendly 7-inch\* colour touch panel

- Customisable screen icon layout
- Makes your routine workflow simple and smooth
- Provides the same operability as A3 multifunction devices
- \* For Apeos 5330. 5-inch for Apeos 4830.



### Small but excellent

- Super EA-Eco toner, toner that has the industry's smallest particle size, reproduces small characters and thin lines sharply and creates a smooth gradient.
- Image Enhancement processing reproduces diagonal lines and the outlines of characters, which can become jagged when printed, more smoothly.

### Copy an ID card on one side of a sheet

 With the ID Card Copy feature, both sides of an ID card, such as a driver's license card or health insurance card, can be printed aligned with each other on one side of a sheet.

### Space-saving IC card reader\*

- Designed to save space, the Apeos 5330 series can house a built-in IC card reader.
- \* Optional.



## Reducing wasted time during customer service

Being compact, the Apeos 5330 series fits into a counter service area. You can copy or scan documents without leaving the counter and making your customer wait.



# Quick and simple operability

### Simple layout with easy navigation

#### Black and gray tone UI gives better contrast for easy recognition.

- Icons are evenly spread for easy recognition
- Consistent operation steps of each function for easy recall
- Home screen personalisation for ease of access to commonly used functions
- Pin regular settings for registering frequent or repeated jobs
- Clear visible light notifications for completed or error jobs
- Subtle sound notification for alert and attention

## Smartphone becomes a "portable operation panel"

# Seamless connectivity with mobile devices for Copy, Fax, Print, Scåhobs using the Print Utility<sup>2</sup> application.

- Mobile device can be used as an alternative UI for operations control to minimise common touch points
- Frequent settings can be saved as "Favourites"
- Directly send fax or email with the addresses stored in the smartphone
- Minimise printer touch points for hygiene reasons
- Quickly establish direct Wi-Fi connection by scanning the QR code on the user panel
- Note: Connect to machine via wireless environment or Wi-Fi Direct connection.

\*1: Scan to Mobile, E-mail, Scan to Folder.

\*2: It can be downloaded free of charge from Google Play™ or App Store.

## Flexibility in office layout

#### Supports wireless LAN environmen<sup>‡1</sup>.

- Supports free addressing in the office with Wi-Fi support
- Up to five Wi-Fi Direct multifunction devices can be connected at the same time
- Supports direct mobile printing<sup>2</sup>
- Print Utility, AirPrint, and Mopria® Print Service are supported
- \*1: Optional.
- \*2: When connecting to Wi-Fi Direct.

# Print out from any multifunction device within the office

With Server-less On-Demand Print\*, you have the flexibility to print and collect the print outs from any of the connected multifunction devices.

- Improves productivity by printing from another available multifunction device when the current device is in use
- Up to 100 units can be linked
- Specific job settings can be revised at the device level to save time (1 sided to 2 sided)
- \* Optional.

# Simple device management with Server-less Authentication

Server-less Authentication\* enables user information to be synchronised among multifunction devices in the same group and allows administrators to reduce their workloads.

- Simply tap your card to link the user ID with the multifunction device
- The ID information is automatically shared with the other multifunction devices in the same network
- Authentication can be performed with any devices in the office

\* Optional





# Various features saving time and effort in scanning operation

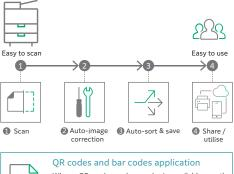
# Scanned data can be transferred through a variety of methods including Email, URL, and send to PC (SMB/FTP/SFTP).

- Data can be sent by using multiple features simultaneously
- Improve your digitalisation process with features including automatic orientation of scanned page to upright position, correcting the skewed page, or removing blank pages
- In addition to TIFF and JPEG, the scanned data can be converted to OCR-enabled<sup>1</sup> or high compression/ specific colour PDF or DocuWorks documents. Also they can be converted to editable Excel/Word documents<sup>1</sup>
- With ScanAuto<sup>2</sup>, you can easily send the scanned data to your e-mail address by simply pressing a button
- \*1: Optional. \*2: Apeos 5330.

# Digitisation of paper documents for effortless document management

With Scan Delivery\*, you can automatically process and store scanned images by simply pressing the preset button for each workflow or document type.

- Automate to set file format, file name, OCR\*, etc.
- Automatically stores scanned and processed documents in the appropriate destination
- Specify particular words or characters in a document as the folder or file name
- Ø and other frequently mis-recognised characters can be read correctly
   \* Optional.
- optional.



Where QR code or bar code is available on the headsheet or content body of the original document for scanning, Scan Delivery will recognise and process the information accordingly.

# Streamline operations for remote work style

# Do not miss any faxes when you are working remotely

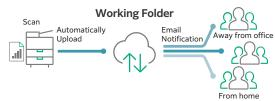
Paperless fax function automatically stores received faxes into folders which can be transferred to a PC or sent as emails.

- Received faxes can be forwarded to your mobile device by email
- Received faxes can be transferred to Working Folder<sup>\*1</sup>
- It can be sorted by fax number, date received, and person in charge<sup>\*2</sup>
- Incoming fax processing can be switched by time, day of the week and period<sup>22</sup>
- $\bullet$  For example, you can switch from paper-based output to an electronic transfer in a single operation.  $^{\ast 2}$
- \*1: Cloud services provided by FUJIFILM Business Innovation. A separate contract is required.
- \*2: Optional.

### Share information anytime, anywhere

With Working Folder\* and internet access, documents can be viewed regardless of time and location.

- Can be linked smoothly with multifunction devices, DocuWorks, and mobile devices
- Documents in Working Folder can be printed from the control panel
- Scanned documents will be assigned a file name and stored in Working Folder. An email notification will be sent to relevant users



\* Cloud services provided by FUJIFILM Business Innovation. A separate contract is required.

## Supporting Universal Print by Microsoft

By registering multifunction devices to Universal Print by Microsoft in advance, users<sup>\*1</sup> authenticated with Microsoft Entra ID<sup>\*2</sup> can print from anywhere through cloud.

\*1: Organizations with Microsoft Windows Enterprise or Microsoft 365 subscriptions. \*2: Formerly Azure Active Directory.

# Easy and secure output even when you are working remotely

FUJIFILM IWpro\* is an all-in-one secure platform solution for business digitisation, provide workspace for collaboration, workflow optimisation, efficient document management of metadata and documents, and versatile cloud-based printing capabilities.

- FUJIFILM IWpro\* is accessible via a web browser from any location that has internet service, such as from branch office or on the go
- High-quality and secure print environment is available regardless of your location, either in or out of your office
- Users can select and print the document that store in the cloud with the multifunction device outside of office



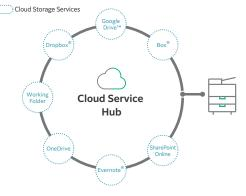
In headquarters / branch office In factory / warehouse In coworking space / shared office

\* Cloud services provided by FUJIFILM Business Innovation. A separate contract is required.

### Centralised cloud integration

#### Cloud Service Hub\* allows single sign-on to multiple cloud storage services.

- Specific storage location can be assigned for scanned documents directly from the multifunction device
- Searching documents from multiple cloud services is supported
- Full-text search on scanned documents can be performed with OCR



\* Cloud services provided by FUJIFILM Business Innovation. A separate contract is required.

### Initiatives for environmental consideration



We are working to develop environmentally conscious products, including technologies that reduce the power consumption of multifunction devices and printers to achieve lower environmental impact. Fujifilm Group introduced the certification program in which we clarify the environmental value of each product by assessments at the time of product development, conduct the evaluation based on our in-house certification criteria and certify the products\* that are excellent in reducing environmental impact as "Green Value Products". This product was certificated as a "Silver" rank product that reduces environmental impact at a higher level than industries' standard.

\* Products and services excellent in reducing environmental impact are those designed in consideration of environmental impact throughout their life cycle from acquisition of raw materials, production, usage, disposition, to reuse.

#### Initiatives for energy conservation

- Achieve both high image quality and energy conservation by equipping the LED printhead that enables space and energy saving design, as well as Super EA-Eco toner that has lowtemperature fusing performance
- Reduce the power consumption with the smart power saving feature that solely powers on the required parts according to the functions being used by customers

#### Initiatives for resources conservation

- Functions contributing to paper consumption reduction
   Private Charge Print, Scan, Paperless Fax, Pages per Side/ Multiple-Up etc.
- Adopt design for making products easy to reuse/recycle after use

# Safeguard important information

Information is an important asset which should be protected at all cost

## Protect from unauthorised user

#### Multiple options of setting user authorisation allow administrator to select a right combination as per given environment.

- Local Authentication
- Authentication by Remote Server\*
- IC Card Authentication\*
- User-specific feature access
- Private Charge Print
- \* Optional.

## Protects Data

# Protects against any malicious intent of hacking, tampering with device / system settings.

- Encryption of stored data
- Uses TPM\* 2.0 chip for encryption key management
- Deletes settings and document information all at once
- \* Trusted Platform Module

## Protects the information by means of strong encryption while transferring it between devices, servers etc.

- Encryption of communication paths by SSL/TLS or IPsec
- Encryption when transferring via SMBv3 and SFTP
- Scan file encryption / signature
- Email encryption and signature by S/MIME
- TLS version limit
- Elliptic curve cryptography
- WPA3

## Protect from unauthorised access

# Protects device settings at multiple levels by clearly demarking change restrictions for different target audience - End users, IT administrators and Service Engineers.

- Service representative operation restriction
- Account lock to prevent unauthorised access
- Information for changing the default password
- Warnings displayed when using global IP address

### Prevents unauthorised program from installing without notice. Robust IT audits are supported with device data logs for easy tracking.

- Software signature verification
- Remote update restrictions
- IP address filtering
- Tampering detection at startup and automatic restoration when tampering is detected
- Prevention of tampering during operation
- Audit log
- Audit log system transfer

## Prevents operation errors

## Prevents information leakage due to inadvertent mistakes by administrators and users.

- Scan documents to be delivered to fixed destination
- Re-enter fax recipient
- Annotations
- Hidden text printing\*
- \* Optional.

## Security certifications

 Certified with ISO/IEC 15408, which is the international standard for designing and operating IT security

### **Reliable support system**

#### Easy solutions to resolve problems

From supplies replacement to unexpected device failures, most problems can be resolved without waiting for the service representatives or sales representatives.

#### 1. Resolve problem using the "Help" function on the device

- Self Help information is available on the control panel
- Self Help information can be accessed via the mobile device by scanning the QR code displayed on the control panel



#### 2. "Remote Assistance" with the help of operators

 Connects directly to the Support Centre
 An operator will remotely access the multifunction device to resolve the problem by guiding through the steps on the shared control panel

# Keeping a close eye on your multifunction device on a daily basis

Monitoring the multifunction device status to minimise operation down time.

- Check billing meter
- Automatically delivers consumables when cartridges level is low
- Detect machine errors for early invention to rectify the problem
- Note: You need to apply for using the EP service. (Free of charge)

#### Making a backup of multifunction device's settings

Device Setup Editor is a free tool which helps you both, in editing device setting and creating a much-needed information backup for business continuity reasons.

- A back up the device / printer settings can be created onto the PC
- Administrator can optimize device usage by viewing / editing these settings, best suited for their environment.
- When installing a new device, these settings can be migrated (or cloned) from the existing device to the new device



#### **Basic Specifications / Copy Function**

		, , , , , , , , , , , , , , , , , , , ,	
Item		5330 4830	
Туре		Desktop	
Memory Capacity		4 GB (Max: 4 GB)	
Storage Dev	ice Capacity*1	128 GB (Max: 128 GB)	
Scan Resolu	tion	600 x 600 dpi	
Printing Resolution		1,200 x 1,200 dpi	
Warm-up Ti	me <sup>*2</sup>	33 seconds or less (23 degrees Celsius room temperature)	
Recovery Time (Recovery Time from Sleep Mode)		20 accordo os logo (22 dogrado Coloius se	
Original Size	•	Maximum of A4, Letter, Legal*3 for both S	Sheet and Book
	Max	A4, Letter, Legal	
Paper Size	Min	A6 <sup>*4</sup> [64 x 127 mm when using Bypass Tray]	
		Lead edge 4.0 mm, Trail edge 4.0 mm, Rig	ght/Left edge 4.0 mm
Paper Weight*	Paper Tray	60 to 220 gsm	
Paper weight	Bypass Tray	60 to 220 gsm	
First Copy O	utput Time	6.0 sec. (A4)	
Continuous	Copy Speed*6	53 ppm 48 ppm	
Paper Tray	Standard	Standard Tray: 550 sheets Bypass Tray: 150 sheets	
Capacity*7	Optional	550-Sheet Feeder: 550 sheets	
	Max	2,350 sheets [Standard + 550-Sheet Feeder x 3]	
Output Tray	Capacity*7	250 sheets	
Power Supp	ly	AC220-240 V +/- 10 %, 8 A, 50/60 Hz co	mmon
Maximum Power Consumption		1,230 W (AC220 V +/- 10 %), 1,400 W (/	AC240 V +/- 10 %)
		Low Power Mode: 10 W (AC230 V) Low Power	: 0.4 W (AC230 V) Mode: 10 W (AC230 V) e: 68 W (AC230 V)
Dimensions		W 470 x D 500*8 x H 582 mm W 420 x	D 500*8 x H 565 mm
Weight*9		29 kg 27 kg	
*1. The Stora	re Device Cana	city is not totally available for customers	

1: The Storage Device Capacity is not totally available for customers.
2: It may change depending on usage conditions.
3: For Apoes 4830, the Legal size reading is from the Duplex Automatic Document Feeder.
4: When using A6 size paper with the Standard Tray, the optional A5 LEF / A6 Tray Guide is required.

\*4: When using A6 size paper with the Standard Iray, the optional A5 LEF / A6 Iray Guide is required.
\*5: It is recommended to use our recommended paper. Correct print output may not be possible depending on the requirement.
\*6: The speed may be reduced due to the image quality adjustment.
\*7: 80 gsm paper.
\*8: The motor part of Duplex Automatic Document Feeder rear is included.
\*9: Including Toner Cartridge.

#### **Print Function**

Item		Description	
Туре		Built-in type	
Paper Size	Max	A4, Letter, Legal [215.9 x 520 mm when using Bypass Tray]	
	Min	A6 <sup>*1</sup> [64 x 127 mm when using Bypass Tray]	
	Image loss width	Lead edge 4.0 mm, Trail edge 4.0 mm, Right/Left edge 4.0 mm	
Continuous I	Print Speed <sup>*2</sup>	Same as the Basic Specifications / Copy Function	
Printing Resolution	Standard	[PCL Driver] Standard: 1,200 x 1,200 dpi, High Quality: 1,200 x 1,200 dpi, High Resolution: 1,200 x 1,200 dpi	
	Optional	[Adobe <sup>®</sup> PostScript <sup>®</sup> 3 <sup>™</sup> Driver] Standard: 1,200 x 1,200 dpi, High Quality: 1,200 x 1,200 dpi, High Resolution: 1,200 x 1,200 dpi	
Page Description Language	Standard	PCL5 / PCL6	
	Optional	Adobe® PostScript® 3™	
Supported Operating System <sup>*3</sup>	Standard	[PCL Driver] Windows 11 (64 bit), Windows 10 (32 bit / 64 bit), Windows Server 2022 (64 bit), Windows Server 2019 (64 bit), Windows Server 2016 (64 bit) [Mac OS X Driver] macOS 14 / 13 / 12 / 11 / 10.15 / 10.14	
	Optional	[Adobe® PostScript® 3™ Driver] Windows 11 (64 bit), Windows 10 (32 bit / 64 bit), Windows Server 2022 (64 bit), Windows Server 2019 (64 bit), Windows Server 2016 (64 bit) macOS 14 / 13 / 12 / 11 / 10.15 / 10.14	
Interface	Standard	Ethernet 1000BASE-T / 100BASE-TX / 10BASE-T, USB3.0	
	Optional	Wireless LAN (IEEE 802.11a / b / g / n / ac)	

\*1: When using A6 size paper with the Standard Tray, the optional A5 LEF / A6 Tray Guide is required.
\*2: The speed may be reduced due to the image quality adjustment. The printing speed may be reduced depending on the document.
\*3: Please refer to our official website for the latest supported OS.

#### Scan Function

o can i a	neeron		
ltem		Description	
Туре		Colour Scanner	
Scan Resolution		600 x 600 dpi, 400 x 400 dpi, 300 x 300 dpi, 200 x 200 dpi	
Scan Speed		Same as the Scan Speed for the Duplex Automatic Document Feeder	
Interface	Standard	Ethernet 1000BASE-T / 100BASE-TX / 10BASE-T	
	Optional	Wireless LAN (IEEE 802.11a / b / g / n / ac)	

#### Fax Function (Optional)

Item	Description
Original Size	Max: A4, Legal <sup>*1</sup>
Recording Paper Size	Max: A4, Legal; Min: A5
Transmission Time	2 seconds and more but fewer than 3 seconds <sup>*2</sup>
Transmission Mode	ITU-T G3
Applicable Lines	Telephone subscriber line, PBX, Fax Communication (PSTN), Maximum 1 port*3 (G3-1 port)

\*1: For Apeos 4830, the Legal size reading is from the Duplex Automatic Document Feeder.
 \*2: When A4 size document with approximately 700 characters is transmitted in standard image-quality (& x 3.85 lines/mm) and in high-speed mode (28.8 kbps or faster, JBIG). Only indicates the time for transmitting the image information and does not include the communication control time. The total communication time will vary depending on the contents of the document, the type of machine receiving the fax, and line condition.
 \*3: No. of FAX lines is up to 1 port. Port refers to number of channels for FAX.

#### **Duplex Automatic Document Feeder**

Item	5330	4830
Original Size / Paper	Weight Max: A4, Letter, Lo 60 to 128 gsm (In	egal; Min: A5 <sup>*1</sup> Duplex: 60 to 128 gsm)
Capacity*2	100 sheets	50 sheets
Copy (A4, S	mplex) B/W: 53 ppm	B/W: 48 ppm
Scan Speed*3 Scan		105 ppm) B/W and Colour: 96 ppm) ent (A4), [Standard Document (A4),
*1: The minimum custom size is 139.7 x 139.7 mm.		

\*2: 80 gsm paper.
\*3: The scanning speed varies depending on the documents.

#### 550-Sheet Feeder (Optional)

Item	Description
Paper Size	Max: A4, Letter, Legal Min: A5 Custom Size: 76.2 x 190.5 mm to 215.9 x 355.6 mm
Paper Weight	60 to 220 gsm
Feeding Capacity <sup>*1</sup> / Number of Tray <sup>*2</sup>	550 sheets x 1-tray
Dimensions	W 420 x D 465 x H 123*3 mm
Weight	6.6 kg
*1: 80 gsm paper. *2: Up to 3 travs can be added	

\*3: When excluding installing connections.

#### Caster (Optional)

Item	Description
Dimensions*1	W 725 x D 773 x H 90*2 mm
Weight	12.6 kg
*1: Including the foot part. *2: When excluding installing connections	

When excluding installing connections

#### Cabinet (Optional)

Item	Description
Dimensions*1	W725 x D773 x H 336*² mm (Inside Dimension: W 360 x D 415 x H 200 mm)
Weight	23.8 kg
*4 . In al alter a she a far as in a	

\*1: Including the foot part. \*2: When excluding installing connections.

1) If the storage media of the base unit fail, loss of received data, accumulated data, registered setting data, etc. may occur. In no event shall "the company" be liable for any damages whatsoever arising from loss of data. 2) Functional spare parts will be available for at least 7 years after the product is no longer manufactured.

7

# Enhanced basic functions

#### Copy

- Paper Supply
- Reduce/Enlarge
- Slight Reduction
- Auto 2 Sided Output
- Pages per Side
- (2 Pages / 4 Pages / 8 Pages) Copy Output (uncollated/
- collated)
- Copy (ID Card)
- Mixed Size Originals<sup>\*1</sup>
- Original Size
- Background Suppression
- Book Copying
- Edge Erase
- Image Shift
- Mirror Image / Negative Image
- Image Rotation
- Booklet Creation
- Multiple-Up x Booklet Creation
- 2 Sided Book Copying
- Covers
- Repeat Image
- Preset Repeat Image
- Annotations
- Watermark (optional)
- loint lob
- Sample Job
- Delete Outside / Delete Inside
- Form Overlay

fujifilm.com/fbmy

Head Office:

Branches:

FUJIFILM

Tel: 07-238 7868 Fax:07-238-2678

Tel: 088-486 888 Fax: 088-486 668

FUJIFILM Business Innovation Asia Pacific Pte. Ltd. Reg. No. 199202000004 (993478-A) ST No. W10-1808-32000018

Melaka: No.17, Jalan KL3/11, Kota Laksamana, 75200 Melaka Tel: 06-281 0466 Fax: 06-281 0408

Ground Floor, Axis Business Park, Block C, No. 10 Jalan Bersatu 13/4, 46200 Petaling Jaya, Selangor, Malaysia. Tel: 03-7882 2888 Fax: 03-7882 2828 Customer Service Hotline: 1300-88-1163

Penang: No. 3-G, 3-1 & 3-2, Persiaran Bayan Indah, Bayan Bay, 11900 Bayan Lepas Penang. Tel: 04-643 5000 Fax: 04-644 4677 Johor Bahru: No.21 & 23, Jalan Setia Tropika 1/28, Taman Setia Tropika, 81200 Kempas, Johor Bahru.

Kota Kinabalu: Block K, Lot 65, Ground-5th Floor, KK Time Square, 88100 Kota Kinabalu, Sabah.

Kuching: No. 201, Lot 3050, Eastmoore Centre, 2 1/2 Mile Jalan Rock, 93200 Kuching, Sarawak. Tel: 082-240 633, 082-254 633 Fax: 082-418 733

## Print

- PCI Adobe<sup>®</sup> PostScript<sup>®</sup> 3<sup>™</sup>
- (optional)
- Multi-Model Print Driver 2
- Microsoft Universal Print
- Secure Print
- Sample Set
- Delayed Print
- Print from Folder
- Form Registration
- Multiple-Up
- Booklet Creation
- Multiple-Up x Booklet
- Creation Poster
- Covers / Separators Long Paper Printing
- Envelope printing
- Private Charge Print
- Charge Print
- Print from USB (optional)
  - Server-less On-Demand Print (optional)

- Redial / Resend Unsent
  - Documents Rotate 90 Degrees<sup>\*1</sup>
  - Preview
  - 2 Sided Scanning

Fax (Optional)

Send Direct Fax

5,000 entries)

Address Book (maximum)

Broadcast Transmission /

Group Transmission

• G3 × 1 port

Internet Fax

- Resolution
- Lighten / Darken
- Original Type
- Mixed Size Originals<sup>\*1</sup>
- Transmission Header
- Priority Send / Delay Start
- Cover Page
- Remote Folder
- Transmission Report
- Activity Report
- Re-enter Recipient
- Prevents Unsolicited Faxes
- Prohibit Direct Fax
- Receive Paperless Fax
- Simple Image Log Support
- Paperless Fax Delivery
- (optional)

#### Scan

- Scan to Folder (TWAIN driver/Web browser)
- Transfer via SMB/FTP/SFTP
- Email
- Scan (URL)
- Scan to USB (optional)
- Simultaneous transmission such as Email / Transfer via SMB, etc.
- ScanAuto<sup>\*1</sup>
- Preview
- Color Scanning
- 2 Sided Scanning
- Mixed Size Originals<sup>\*1</sup>
- File Format: TIFF / JPEG / PDF<sup>\*2</sup> / XDW(DocuWorks)<sup>\*3</sup>
- Microsoft Excel / Word format (optional)
- Single File for Each Page
- Searchable Text (optional)
- Background Suppression
- Shadow Suppression
- Auto Upright Orientation
- Skew Correction
- Skip Blank Pages
- Book Scanning
- Job Flow Sheets
- Scan Delivery (optional)

### Others

(optional)

(optional)

administrator Job History Export

\*1: Apeos 5330

The available model varies depending on the country / region. Please ask the sales representatives for details. The product specifications, appearance and other details in this brochure are subject to change without notice for improvements.

Reproduction Prohibitions Please note that reproduction of the following is prohibited by law : •Domestic and foreign currencies, government-issued securities, and national bonds and local bond certificates. Unused postage stamps, post cards, etc. "Certificate stamps stipulated by law - Reproducing works forming the subject matter of copyright (literary works, musical works, paintings, engravings, maps, cinematographic works, etc.) is not permitted unless the reproduction is for the purpose of personal use, family use or other similar uses within a limited circle.

tamily use or other similar uses within a limited circle. **Trademarks** •FUJIFILM and FUJIFILM logo are registered trademarks or trademarks of FUJIFILM Corporation. •Apeos, DocuWorks, Working Folder, and Cloud Service Hub are registered trademarks or trademarks of FUJIFILM Business Innovation Corp. •Microsoft, Active Directory, Azure, Microsoft Entra, Microsoft Edge, Excel, OneDrive, PowerPoint, SharePoint, Microsoft, Active Directory, Azure, Microsoft Entra, Microsoft Edge, Excel, OneDrive, PowerPoint, SharePoint, Microsoft, Active Directory, Azure, Microsoft Entra, Microsoft Edge, Excel, OneDrive, PowerPoint, SharePoint, Microsoft, Active Directory, Azure, Microsoft Entra, Microsoft Edge, Excel, OneDrive, PowerPoint, SharePoint, Microsoft, Active Directory, Azure, Microsoft Entra, Microsoft Edge, Excel, OneDrive, PowerPoint, SharePoint, Microsoft, Active Directory, Azure, Microsoft Entra, Microsoft Edge, Excel, OneDrive, PowerPoint, SharePoint, Microsoft, Active Directory, Azure, Microsoft Edge, Excel, OneDrive, PowerPoint, SharePoint, Microsoft, Athenes, Vander, Microsoft Edge, Excel, OneDrive, PowerPoint, SharePoint, Microsoft, Active Directory, Azure, Microsoft Edge, Excel, OneDrive, PowerPoint, SharePoint, Microsoft, Active Directory, Azure, Microsoft Edge, Excel, OneDrive, PowerPoint, SharePoint, Microsoft, Active Directory, Azure, Microsoft Edge, Excel, OneDrive, PowerPoint, SharePoint, Microsoft, Active Directory, Azure, Microsoft Edge, Excel, OneDrive, PowerPoint, SharePoint, Microsoft, Active Directory, Azure, Microsoft Edge, Excel, OneDrive, PowerPoint, SharePoint, Microsoft, Active Directory, Azure, Microsoft, Edge, Excel, OneDrive, PowerPoint, SharePoint, Microsoft, Active Directory, Azure, Microsoft, Edge, Adobe Idge, Ad

Before using the product, read the Instruction Manual carefully for proper use. Use the product with the power source and voltage specified. Be sure to establish ground connection Otherwise, electronic shock may result in the case of a failure or short circuit.

The information is as of April, 2024. PIC-0216 MY (2301-R2)

For Your Safety

 Local Authentication Remote Authentication

• Microsoft Entra ID\*4 linked authentication (optional) • IC Card Log In (optional) Serverless Authentication

 Wi-Fi Support (optional) Data Encryption

 Data Overwrite (optional) • Image Log (optional) Message screen from an

High Compression / Specific Color / Searchable Text / Security / Signature / Optimise For Quick Web View
 High Compression / Specific Color /

Searchable Text / Security / Signature \*4: Formerly Azure Active Directory